

Model: SPJ-WM1600 Finish: Aged Brass

### **Reflectors and Sign Lights**

DESCRIPTION

Model#:

Material:

Electrical:

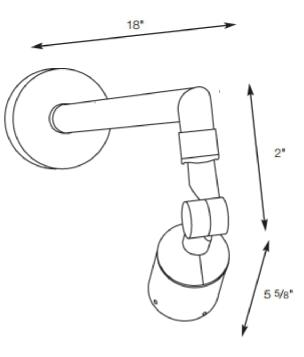
Mounting: LED:

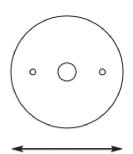
# Forever Bright



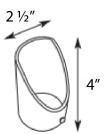
#### SPECIFICATION FEATURES

Finish:	Our naturally etched finishes will withstand the test of time. All finishes are individually treated insuring consistency. Our meticulous application results in a fixture that truly becomes "a one of a kind".
Electrical:	Available in 12-15V
Labels:	UL





#### 5" Dia. Canopy



SPJ-WM1600

Surface Mount

Solid Brass

12-15V

Nichia

## Optional Adjustable Shroud SPJ14-51



**Specify Wet Location** 

