



## GENERAL SPECIFICATION

**Housing:** Round metal frame consisting of modules combined together for electrical and mechanical connections. Bubble comes in the following diameters: 600mm (23.6"), 1000mm (39.4"), 1800mm (70.9") and 2800mm (110.0"). **Diffusers:** Injection molded, UV stabilized, opal polycarbonate. Diffusers are sectional with subtle but visible seams.

Bubble 600, 3 diffusers; Bubble 1000, 3 diffusers; Bubble 1800, 8 diffusers and Bubble 2800, 16 diffusers.

**Power cables:** Luminaires supplied with 7.8m/20' of cable. Cables can be extended to a maximum overall distance of 20m/64'. Custom cable lengths can be supplied to special order.

Drivers: Luminaires supplied with HPF electronic drivers, 120/277V. 0-10V dimming standard.

**Mechanical:** Luminaires mount directly over a junction box.

Finish: White RAL 9003.

Approvals: ETL.



© 2014 BETA-CALCO INC. BETACALCO.COM



# DIAMETER: 600/1000/1800

### A SPECIFY LAMP/LUMINAIRE TYPE

Code:	Lamp:	Color CCT:	Delivered Ims:	Efficacy LPW:	L70 @25°C (77°F):	Diameter (A):	Diameter (B):	Depth (D):
BCBBWH156	100W <b>LED</b>	3000K	3836	38.2	> 50,000 hrs	600mm/23.6"	440mm/17.3"	191mm/7.5"
BCBBWH276	180W <b>LED</b>	3000K	6900	38.2	> 50,000 hrs	1000mm/39.4"	800mm/31.5"	241mm/9.5"
BCBBWH526	350W LED	3000K	13300	38.2	> 50,000 hrs	1800mm/70.9"	1600mm/63.0"	241mm/9.5"

### **B** SPECIFY POWER SUPPLY AND ACCESSORIES

Bubble LED integral power supply in canopy.				
BCLED6/IN	Canopy with driver for Bubble 600			
BCLED10/IN	Canopy with driver for Bubble 1000			
BCLED18/IN	Canopy with driver for Bubble 1800			

#### Bubble LED remote power supply (specify mounting canopy from bubble accessories as a separate line item).

BCLED6/R	Remote power supply for Bubble 600
BCLED10/R	Remote power supply for Bubble 1000
BCLED18/R	Remote power supply for Bubble 1800

#### Bubble LED accessories (for luminaires with remote power supplies only).

MEC1745AE	Ceiling canopy for installation to load bearing ceilings (max 32kg/70lbs) for Bubble 600 and Bubble 1000.
MEC2112AE	Ceiling canopy for installation to load bearing ceilings (max 100kg/220lbs) for Bubble 1800.
MEC1823AE	Ceiling canopy for installation into false ceilings or similar (cables are anchored to the load bearing ceiling).

#### Surface mounting kits for remote power supply.

BCLED6/SK	Surface mounting kit for Bubble 600
BCLED10/SK	Surface mounting kit for Bubble 1000

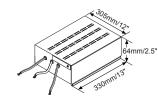
BCLED18/SK Surface mounting kit for Bubble 1800



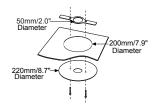
BCLED6/IN

BCLED10/IN

BCLED18/IN



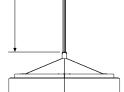
BCLED6/R BCLED10/R BCLED18/R

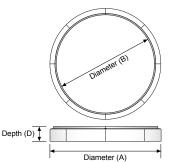


MEC1823AE



Cable Suspension: Cable length can be adjusted as required.





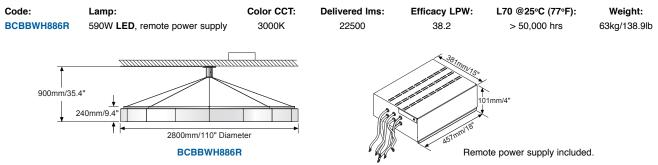
#### Weights:

BCBBWH156 8.1kg/17.9lbs BCBBWH276 16.1kg/35.5lbs BCBBWH526 33.0kg/72.8lbs

## DIAMETER: 2800

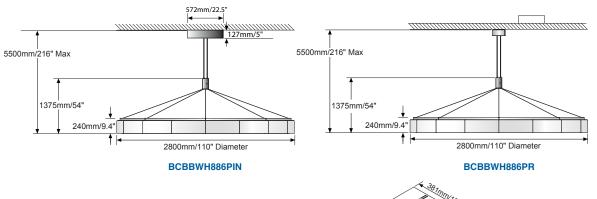
### A SPECIFY LAMP/LUMINAIRE TYPE

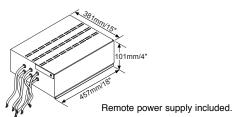
LOW PROFILE PENDANT Luminaire complete with 8 suspension cables connected to the central joint for ceiling mounting.



ADJUSTABLE PENDANT Luminaire complete with 8 cables connected to the central joint and 4 adjustable cables for ceiling mounting.

Code:	Lamp:	Color CCT:	Delivered Ims:	Efficacy LPW:	L70 @25°C (77°F):	Weight:
BCBBWH886PIN	590W LED, integral power supply	3000K	22500	38.2	> 50,000 hrs	75kg/165.3lb
BCBBWH886PR	590W LED, remote power supply	3000K	22500	38.2	> 50,000 hrs	67kg/147.7lb



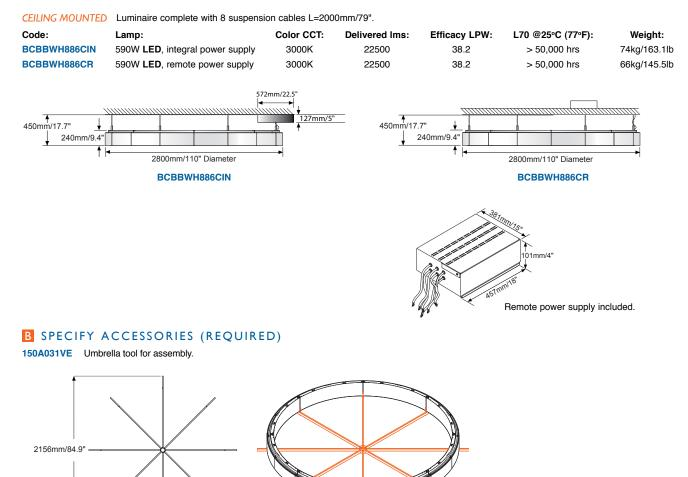


© 2014 BETA-CALCO INC.

BETACALCO.COM



## DIAMETER: 2800



US Oct 23, 2015 03:43 PM

© 2014 BETA-CALCO INC. BETACALCO.COM