Product Description

Designed from the ground up as a totally optimized LED street light system, the XSP Series delivers incredible efficiency and is designed to provide L70 lifetime over 100,000 hours without sacrificing application performance. Beyond substantial energy savings and reduced maintenance, Cree achieves better optical control with our NanoOptic[®] Precision Delivery Grid[™] optic than a traditional cobra head luminaire. The Cree XSP Series LED Street Light is the best alternative for traditional street lighting with better payback and better performance.

Performance Summary

Utilizes BetaLED® Technology

NanoOptic Precision Delivery Grid optic

CRI: Minimum 70 CRI

CCT: 4000K (+/- 300K), 5700K (+/- 500K)

Warranty: 5 years on luminaire / limited 10 years on Colorfast DeltaGuard® finish

Made in the U.S.A. of U.S. and imported parts

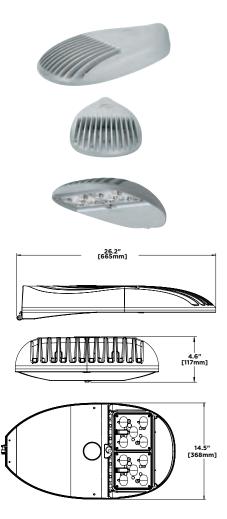
Accessories

eld Installed Accessories

XA-SP2BLS

Backlight Control Shield - Provides 1/2 Mounting Height Cutoff

XA-SP2BRDSPK Bird Spikes



Ordering Information

| BXSP | A | 0 | | | Α | - | | | |
|------|---------|---------------------------------|--|--|------------------|---|--|---|--|
| | Version | Mounting | Optic | Modules | Input Power | - | Voltage | Color Options | Options |
| BXSP | A | o Horizontal Tenon | 3 Type III H Type III w/ BLS | 2 Standard 4000K B Standard 5700K High Efficacy 5700K* | A 101W | _ | U Universal 120-277V V Universal 347- 480V** | S Silver (Standard) T Black Z Bronze B Platinum Bronze W White | A ROAM* Controls Installation of ROAM dimming control module only. Services provided by others. Includes R option F Fuse When code dictates fusing, use time delay fuse Not available with V voltage K Occupancy Control Refer to Occupancy Control spec sheet for details V Utility Label and NEMA Photocell Receptacle Includes Q option Refer to Field Adjustable Output spec sheet for details Field Adjustable Output Refer to Field Adjustable Output spec sheet for details R MEMA Photocell Receptacle Refer to Field Adjustable Output Refer to Field Adjustable Output spec sheet for details R NEMA Photocell Receptacle Photocell by others U Utility |

* Available Q3 2012. Preliminary data shown.

** 347-480V utilizes magnetic step-down transformer. For input power for 347-480V, refer to the Lumen Output, Electrical, and Lumen Maintenance data table below.





Rev. Date: 7/12/2012



Product Specifications

CONSTRUCTION & MATERIALS

- Die cast aluminum housing
- Tool-less entry
- Mounts on 1.25" IP (1.66" [42mm] O.D.) or 2" IP (2.375" [60mm] O.D.) horizontal tenon (minimum 8" [203mm] in length) and is adjustable +/-5° to allow for fixture leveling (includes two axis T-level to aid in leveling)
- Designed with 0-10V dimming capabilities. Controls by others
- Exclusive Colorfast DeltaGuard® finish features an E-Coat epoxy primer with an ultradurable powder topcoat, providing excellent resistance to corrosion, ultraviolet degradation and abrasion. Standard is silver. Black, bronze, platinum bronze and white are also available

ELECTRICAL SYSTEM

- Input Voltage: 120-277V or 347-480V, 50/60Hz
- Class 2 output
- Power Factor: > 0.9 at full load
- Total Harmonic Distortion: < 20% at full load
- Integral 10kV surge suppression protection standard
- To address inrush current, slow blow fuse or type C/D breaker should be used

REGULATORY & VOLUNTARY QUALIFICATIONS

- cULus Listed
- Suitable for wet locations
- Certified to ANSI C136.31-2001, 3G bridge and overpass vibration standards
- 10kV surge suppression protection tested in accordance with IEEE/ANSI C62.41.2
- Meets CALTrans 611 Vibration testing and GR-63-CORE Section 4.4.1/5.4.2 C62.41.2
- Luminaire and finish endurance tested to withstand 5,000 hours of elevated ambient salt fog conditions as defined in ASTM Standard B 117
- RoHS Compliant
- · Meets Buy American requirements within ARRA

PATENTS

 Visit website for patents that cover these products: Patents http://www.cree.com/patents

Lumen Output, Electrical, and Lumen Maintenance Data

| | | | | | | Type 3 | Distrib | ution | | | | | | |
|-------------------|------------------------------|--------------------------------|----------------------------------|--------------------------------|----------------------------------|-----------------------------|---------|---------|--------|------|-----------------------------|---------|--------|---|
| | | 400 | ок | 570 | оок | | | TOTAL C | URRENT | | | TOTAL C | URRENT | 50K Hours |
| Module | Input Power Designator | Initial Delivered Lumens | BUG Ratings** Per TM-15-11 | Initial Delivered Lumens | BUG Ratings** Per TM-15-11 | System Watts 120-277V | 120V | 208V | 240V | 277V | System Watts 347-480V | 347V | 480V | Calculated Lumen Maintenance Factor @ 15°C (59°F)*** |
| Standard | А | 7,000 | B2 U0 G1 | 7,700 | B2 U0 G2 | 101 | 0.84 | 0.50 | 0.44 | 0.39 | 106 | 0.31 | 0.22 | 91% |
| High Efficacy* | А | 9,612 | B2 U0 G2 | 10,680 | B2 U0 G2 | 101 | 0.84 | 0.50 | 0.44 | 0.39 | 106 | 0.31 | 0.22 | 91% |

Type 3 Distribution w/ BLS 4000K 5700K TOTAL CURRENT TOTAL CURRENT 50K Hours Calculated Lumer Input System System Initial BUG Initial BUG Module Power Watts Watts Maintenance Ratings** 277V Delivered Delivered Ratings** 120V 208V 347-480V 480V 120-277 240V 347V Designator Factor Lumens Per TM-15-1 Lumens er TM-15-1 @ 15°C (59°F)** Standard А 6,130 TBD 6,742 TBD 101 0.84 0.50 0.44 0.39 106 0.31 0.22 91% High А 8.417 TBD 9,352 TBD 101 0.84 0.50 0.44 0.39 106 0.31 0.22 91% Efficacy

* Available Q3 2012. Preliminary data shown.

** For more information on the IES BUG (Backlight-Uplight-Glare) Rating visit www.iesna.org/PDF/Erratas/TM-15-11BugRatingsAddendum.pdf

*** Projected L₂₀ (6K) Hours: >36,000. For recommended lumen maintenance factor data see TD-13


EPA and Weight

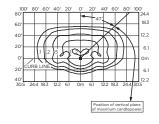
| | cigite | | | | | | | | | | |
|---------------------|---------------|-----------------|-------|-------|-------|-------|-------|--|--|--|--|
| Input | Weight | Weight | EPA | | | | | | | | |
| Power Designator | 120-277V | 347-480V | 1@90 | 2@90 | 2@180 | 3@90 | 4@90 | | | | |
| А | 26 lbs (12kg) | 29 lbs (13.2kg) | 0.692 | 1.140 | 1.384 | 1.832 | 2.280 | | | | |

© 2012 Cree, Inc. and/or one of its subsidiaries. All rights reserved. For informational purposes only. See www.cree.com/lighting for warranty terms. Cree^{*}, the Cree logo, BetaLED, NanoOptic, and Colorfast DeltaGuard are registered trademarks and the BetaLED Technology logo, Precision Delivery Grid, XSP1 and XSP2 are trademarks of Cree, Inc. or one of its subsidiaries. ROAM is a registered trademark of Acuity Brands, Inc.

Photometry

All published luminaire photometric testing performed to IESNA LM-79-08 standards by Independent Testing Laboratories, a NVLAP certified laboratory.





ITL Test Report #: 72724 BXSPA*32A-U Initial Delivered Lumens: 7,406

BXSPA*32A-U Mounting Height: 25' (7.6m) Initial Delivered Lumens: 7,000 Initial FC at grade.

|--|