

FEATURES & SPECIFICATIONS

INTENDED USE — The AL combines clean, fine lines with a unique design that complements any space. The completely luminous optical system provides a concave visual appearance while providing high fixture performance and even illumination. AL is also available with a number of control options thus providing the ability to dim or control the lighting providing the ability to save energy and operate with multiple control systems including daylight or occupancy sensors.

CONSTRUCTION — Rugged, one-piece cold-rolled steel reflector assembly with embossed steel for increased structural integrity and strength. Polyester powder-paint after fabrication.

Hinged doorframe assembly retains optical assembly and easy access to electrical components. End plates include integral T-bar clips.

OPTICS — Luminous optical system consists of a unique blend of high performance transmittance diffuser coupled with a concave, clear, ribbed refractor for and unique multi-step appearance. To improve fixture performance and eliminate pixilation the diffuser uses a unique blend of high molecular weight polymer beads with unrelated refractive index.

ELECTRICAL — Long-life LEDs, coupled with high-efficiency drivers, provide superior quantity and quality of illumination for extended service life. 90% LED lumen maintenance at 60,000 hours (L90/60,000).

nLight® embedded controls make each luminaire addressable - allowing it to digitally communicate with other nLight enabled controls such as dimmers, switches, occupancy sensors and photocontrols. Simply connect all the nLight enabled control devices and the AL luminaires using standard Cat-5 cabling. Unique plug-and-play convenience as devices and luminaires automatically discover each other and self-commission. Lumen Management: Unique lumen management system (option N80) provides onboard intelligence that actively manages the LED light source so that constant lumen output is maintained over the system life, preventing the energy waste created by the traditional practice of over-lighting.

Step-level dimming option allows system to be switched to 50% power for compliance with common energy codes while maintaining fixture appearance.

eldoLED driver options deliver choice of dimming range, and choices for control, while assuring flicker-free, low-current inrush, 89% efficiency and low EMI.

Driver disconnect provided where required to comply with US and Canadian codes.

INSTALLATION — Lightweight and easy to install in any standard T-Bar system.

Maintenance: LED boards include plug-in connectors for easy replacement or servicing. Suitable for damp locations.

LISTINGS — CSA Certified to meet U.S. and Canadian standards. IC rated.

DesignLights Consortium® (DLC) qualified product. Not all versions of this product may be DLC qualified. Please check the DLC Qualified Products List at www.designlights.org/QPL to confirm which versions are qualified.

Catalog
Number

Notes

Type



Patent No.: US D680,254 S

Tested to LM80 standards.

WARRANTY — 5-year limited warranty. Complete warranty terms located at www.acuitybrands.com/CustomerResources/Terms and conditions.aspx

Note: Actual performance may differ as a result of end-user environment and application. All values are design or typical values, measured under laboratory conditions at 25 °C. Specifications subject to change without notice.

ORDERING INFORMATION

Lead times will vary depending on options selected. Consult with your sales representative.

Example: 2ALL4 48L EZ1 LP835 N100

2ALL4					
Series Lumens ¹		Voltage	Driver		
2ALL4 Recessed LED 2x4	30L 3000 lumens 40L 4000 lumens 48L 4800 lumens 60L 6000 lumens 72L 7200 lumens	(blank) MVOLT (120-277V) 347 347V ²	EZ1 eldoLED dims to 1% (0-10 volt dimming) EZB eldoLED dims to dark (0-10 volt dimming) EDB eldoLED DALI³ EXB eldoLED DMX/RDM³ EXA1 Dims to 1%, XPoint wireless enabled³,⁴ EXAB Dims to dark, XPoint wireless enabled³,⁴ SLD Step-level dimming³		

Color temperature		Control		Options	
LP830	3000 K	(blank)	No controls	EL7L	700 nominal lumen battery pack
LP835	3500 K	N80	nLight with 80% (L80) lumen management	EL14L	1400 nominal lumen battery pack
LP840	4000 K	N80EMG	nLight with 80% (L80) lumen management for use with generator supply EM power	CP	Chicago plenum
LP850	5000 K	N100	nLight without lumen management		
		N100EMG	nLight without lumen management for use with generator supply EM power		

nLight® Control Accessories:

Order as separate catalog number. Visit www.sensorswitch.com/nLight for complete listing of nLight controls.

WallPod stations	Model number	Occupancy sensors	Model number
0n/0ff	nPODM [color]	Standard range 360°, ceiling (PIR / dual tech)	nCM 9 / nCM PDT 9
On/Off & Raise/Lower	nPODM DX [color]	Extended range 360°, ceiling (PIR / dual tech)	nCM 10 / nCM PDT 10
Graphic Touchscreen	nPOD GFX	Wide view (PIR / dual tech)	nWV 16 / nWV PDT 16
Photocell controls	Model number	Cat-5 cable bundles (plenum rated)	Model number
Continuous dimming	nCM ADC	10', CAT5 10FT	CATS 10FT J1
On/Off & Dimming	nCM PC ADC	15', CAT5 15FT	CATS 15FT J1

Accessories: Order as separate catalog number.				
	DGA24	Drywall ceiling adaptor , unit installation		

Notes

- 1 Approximate lumen output.
- Not available with EL7L or EL14L battery packs or SLD driver.
- Not available with N80, N80EMG, N100, or N100EMG.
- 4 Gateway not included. Requires on-site commissioning. Visit <u>www.lightingcontrols.com/XPointWireless</u> for more information.

LED 2ALL-2X4

2ALL4 Architectural Lighting 2'x4'

Performance Data					
Lumen	Package	Lumens	Input Watts	LPW	
30L	LP830	3,010.3	25	120.4	
30L	LP835	3,074.8	25	123.0	
30L	LP840	3,096.4	25	123.9	
30L	LP850	3,204.0	25	128.2	
40L	LP830	3,828.2	32	119.6	
40L	LP835	3,911.2	32	122.2	
40L	LP840	3,938.9	32	123.1	
40L	LP850	4,077.2	32	127.4	
48L	LP830	4,722.9	40	118.1	
48L	LP835	4,824.4	40	120.6	
48L	LP840	4,858.2	40	121.5	
48L	LP850	5,027.3	40	125.7	
60L	LP830	5,427.1	47	115.5	
60L	LP835	5,543.9	47	118.0	
60L	LP840	5,583.9	47	118.8	
60L	LP850	5,780.7	47	123.0	
72L	LP830	7,490.3	68	110.2	
72L	LP835	7,653.2	68	112.5	
72L	LP840	7,705.5	68	113.3	
72L	LP850	7,976.1	68	117.3	

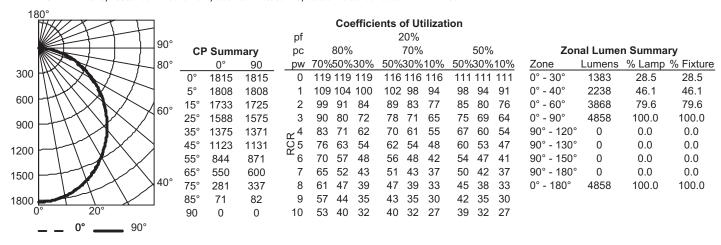
DIMENSIONS

All dimensions are inches (centimeters) unless otherwise specified.



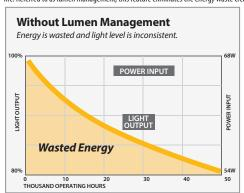
PHOTOMETRICS

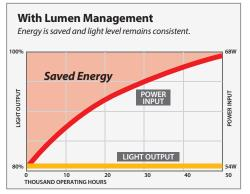
2ALL4 48L EZ1 LP840, 4858.2 delivered lumens, test no. LTL26939P10, tested in accordance to IESNA LM-79.



Constant Lumen Management

Enabled by the embedded nLight control, the ALL actively tracks its run-time and manages its light source such that constant lumen output is maintained over the system life. Referred to as lumen management, this feature eliminates the energy waste created by the traditional practice of over-lighting.





www.lithonia.com



2ALL-2X4