

SPECIFICATION SHEET

Type:

Model:

Project:

MODEL 1503 Architectural Series • Step Lights • LED

FIXTURE SPECIFICATIONS:

HOUSING:

Compression-molded fiber-reinforced polymer. High-strength, heat resistant and UV stable. Molded in threaded brass inserts.

DOOR COVER:

Door cover available in choice of three styles - beveled edge tempered glass aperture plate, die-cast copper-free aluminum bordered cover with tempered glass lens, or die-cast copper-free aluminum louvered cover with tempered glass lens.

FINISH:

Available in Black, Architectural Bronze, Light Bronze, Dark Bronze, Verde, Pewter, Architectural Brick, Granite, Terra-cotta, Rust, Hunter Green, Mocha, Weathered Bronze, Weathered Iron & White.

OPTICS/AIMING:

No-glare optics. Hot-aiming adjustable performance optic assembly. 30° of adjustment for precise beam control.

LAMP TYPE:

Six high output LED emitters, powered for high efficiency. Modular performance optic package.

REFLECTOR:

Extruded aluminum, satin etched. Adjustable ±15° from preset 0° position

ELECTRICAL:

Constant current Class 2 output driver with universal voltage input. Suitable for through branch wiring. Four $\frac{1}{2}$ " NPT conduit entry hubs with knockout membrane standard.

MOUNTING:

Rough-in box designed for installation in concrete, brick/block, wood frame construction (non-IC) and insulated walls (IC).

FASTENERS/INSERTS:

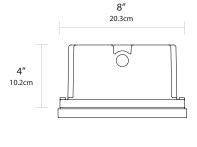
All fasteners are stainless steel.

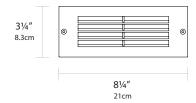
CERTIFICATION:

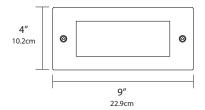
UL Listed to U.S. & Canadian safety standards for line voltage landscape luminaires (UL 1598). Suitable for wet locations.

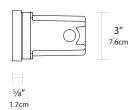
All Vista luminaires are MADE IN THE U.S.A.

DIMENSIONS:











Vista Professional Outdoor Lighting reserves the right to modify the design and/or construction of the fixture shown without further notification.



Туре:	
Model:	
Project:	

SPECIFICATION SHEET

MODEL 1503 Architectural Series • Step Lights • LED

LAMP SPECIFICATIONS:

LED

- High output LED, powered for high efficiency
- Modular performance optic package
- 10.35W
- 322 Lumens

OPTICS / AIMING

- No-glare optics
- Hot-aiming adjustable performance optic assembly
- 30° of adjustment for precise beam control

ELECTRICAL

- Constant current Class 2 output driver
- Universal voltage input
- Suitable for through branch wiring
- Four ½" NPT conduit entry hubs with knockout membrane standard

FIXTURE ORDERING INFORMATION

TO ORDER FIXTURE: Select appropriate choice from each column as in the following example.

EXAMPLE: 1503-AL-B-W-MV-CP-ER1

MODEL	DOOR COVER	FINISH	COLOR TEMP	VOLTAGE	HOUSING (Rough-in Box)	ACCESSORIES
1503	AB - Aluminum Border AL - Aluminum Louver GB - Glass Border	B - Black Z - Architectural Bronze DZ - Dark Bronze LZ - Light Bronze G - Verde P - Pewter BR - Architectural Brick GT - Granite TC - Terracotta R - Rust HG - Hunter Green M - Mocha WB - Weathered Bronze WI - Weathered Iron W - White CST - Custom	W - Warm N - Neutral	MV - Multi-volt	CP - Composite	ER1 - Extension Ring x1 ER2 - Extension Ring x2 ER3 - Extension Ring x3

Fixtures shipped with standard lamp, unless otherwise specified. Fixtures shipped with specified mounting hardware.