Surface

12185-S



SPECIFICATION SHEET

Proiect Name:	Type:	Quantity:
TO CCC INGITIO.	1 9 0 0 .	Qualitity.

INTENDED USE

Alcon Lighting's 2.6-Inch Semi-Direct Wraparound Linear LED Light features a sleek, low-profile design with high-performance illumination. Engineered for balanced lighting, it delivers 70% direct and 30% indirect distribution through a premium diffuser, ensuring smooth, uniform light without dark spots or pixelation. With multiple static color temperature options and three output levels, it offers versatility for a range of applications, making it an ideal choice for offices, hospitality settings, studios, galleries, warehouses, and contemporary residential spaces..



FEATURES

Construction: 9/16" x 1.5" extruded T5-6063 aluminum with clear anodized finish for enhanced

corrosion resistance

Lens: Extruded acrylic blend with 80%

transmissivity, designed to slide into the housing **Housing:** Includes an internal screw channel for LED board mounting, dual internal L channels for lens installation, and an external T channel for

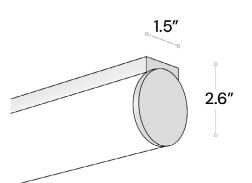
mounting hardware attachment

Mounting: Surface or pendant installation **Light Distribution:** 70% direct / 30% indirect

CRI: 90+

Voltage: 120-277V External Driver: 0-10V

Operating Temperature: -40°F to 122°F Life: 245,000 Hrs (L80), 104,000 Hrs (L90) Warranty: 5 years carefree for parts & components (Labor not included) Listing: Buy American Act Compliant











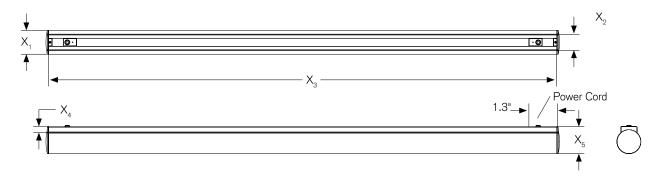


ORDERING INFORMATION Example:

Model	Mounting	Length	Color Temp	Wattage Lumens Wattage and Lumens per Foot	Finish	Pendant Mounting	Surface Mounting Kits
12185	S Surface P Pendant	 2 Foot 3 Foot 4 Foot 6 Foot 8 Foot 	27K 2700K 30K 3000K 35K 3500K 40K 4000K	D6 6.4W 640 lm D9 9.6W 960 lm D12 12.8W 1280 lm	WH White Matte BK Black SL Silver	Blank Not Required AC4 4' Aircraft Cable AC6 6' Aircraft Cable AC8 8' Aircraft Cable	Blank Not Required HD Hard Lid/Drywall Ceiling TB T-Bar Grid Ceiling DW Drywall Wall Mount



DIMENSIONS



	2 Foot	3 Foot	4 Foot	6 Foot	8 Foot
X 1	ø2.25"	ø2.25"	ø2.25"	ø2.25"	ø2.25"
X ₂	1.50"	1.50"	1.50"	1.50"	1.50"
X ₃	24.30"	36.3"	48.30"	72.30"	96.30"
X ₄	0.5625"	0.5625"	0.5625"	0.5625"	0.5625"
X ₅	2.55"	2.55"	2.55"	2.55"	2.55

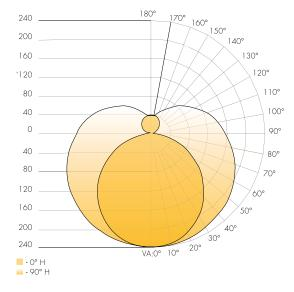
Coefficients of Utilization - Zonal Cavity Method Effective Floor Cavity Reflectance: 20%

RCC %:		80)			70	0			50			30			10		0
RW %:	70	50	30	0	<u>70</u>	50	30	0	<u>50</u>	30	20	<u>50</u>	30	20	<u>50</u>	30	20	0
RCR: 0	1.12	1.12	1.12	1.12	1.06	1.06	1.06	.71	.95	.95	.95	.85	.85	.85	.75	.75	.75	.71
1	.99	.93	.87	.82	.93	.87	.83	.53	.78	.74	.70	.69	.66	.63	.61	.58	.56	.52
2	.88	.79	.71	.64	.83	.74	.67	.42	.66	.60	.55	.58	.54	.50	.51	.48	.44	.41
3	.80	.68	.59	.52	.75	.64	.56	.34	.57	.50	.45	.50	.45	.41	.44	.40	.36	.33
4	.73	.60	.50	.43	.68	.56	.48	.29	.50	.43	.37	.44	.39	.34	.39	.34	.30	.27
5	.66	.53	.43	.36	.62	.50	.41	.24	.45	.37	.32	.39	.34	.29	.35	.30	.26	.23
6	.61	.47	.38	.31	.57	.45	.36	.21	.40	.33	.27	.35	.29	.25	.31	.26	.22	.20
7	.56	.43	.34	.27	.53	.40	.32	.19	.36	.29	.24	.32	.26	.22	.28	.23	.20	17
8	.52	.39	.30	.24	.49	.37	.29	.17	.33	.26	.21	.29	.24	.19	.26	.21	.17	.15
9	.49	.35	.27	.21	.46	.33	.26	.15	.30	.23	.19	.27	.21	.17	.24	.19	.16	14
10	.46	.32	.24	.19	.43	.31	.23	.13	.28	.21	.17	.25	.19	.15	.22	.18	.14	12

Zonal Lumen Summary

Zone	Lumens	%Luminaire
0-30	187.2	13.2%
0-40	314.9	22.3%
0-60	608.8	43.1%
60-90	392.8	27.8%
70-100	344.7	24.4%
90-120	251.6	17.8%
0-90	1,001.6	70.9%
90-180	412.0	29.1%
0-180	1,413.6	100%

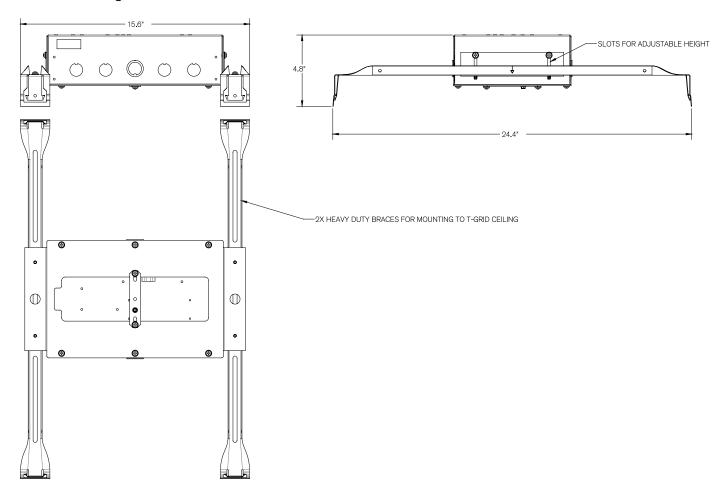
4 Foot, 6.4W | 640 lm, 3500K



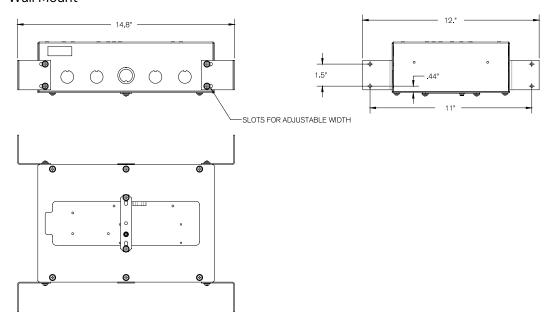


MOUNTING KITS

T-Bar Grid Ceiling



Wall Mount





COMPATIBLE DIMMERS

	LIGHTING	%LUTRON	LEVITON _®
	2100	Diva DVTV	IP-710-DL
0-10 V	<u>2101</u>		
	<u>2102</u>		

