

Project Name: \_\_\_\_\_ Quantity:

# INTENDED USE

The specification grade Edge Lit LED Flat Panel light fixture integrates the latest in LED technology with a low profile design not previously available with conventional light fixtures. New LED lens technology channels the light emitted by the LED's on the side of the fixture and directs the light downward creating uniform light distribution without hot spots, flicker or glare. The streamlined design of these LED flat panels combined with easy-to-install mounting brackets and safety earthquake clips enables simple installation in both residential and commercial buildings providing 80% in energy savings and 100,000 hours of reliable light.

## FEATURES

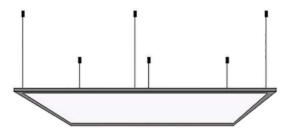
**Construction:** 27-gauge(0.4mm) Aluminum with powder coated finish Lens: Polystyrene Design: White framed edge, t-bar drop ceiling, troffer replacement Mounting: This fixture mounts recessed into T-bar grid ceilings and includes integral earthquake clips for secure installation. For pendant applications, a 66" aircraft cable and a mounting frame are available separately Color Temperature: 30/35/40/50/65K Selectable switch Voltage: 120-277VAC Lumen efficiency: ≥ 128 lm/W Power factor: >0.9 nominal Operating Temperature: -4°F to 104°F **Dimming:** 0–10V (100–10% dimming) CRI: 80+ LED Life: 50,000 Hours Warranty: 5 Years Carefree for Parts & Components (labor not included) Listings: UL listed for dry and damp location, DLC listed, IC rated, LM-79, LM-80, BAA compliant (optional), Trade Agreements Act compliant (optional)

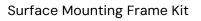


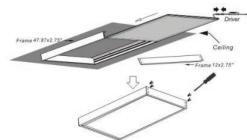
# ORDERING INFORMATION Example:

Model	Туре	Size	Options
14052	<ul><li>P Pendant</li><li>R Recessed T-Bar</li><li>S Surface</li></ul>	14         1' x 4'           22         2' x 2'           24         2' x 4'	<ul> <li>EM15 EM Battery Backup 15W  2430 lms</li> <li>EM25 EM Battery Backup 25W  4050 lms</li> <li>BAA BAA(Buy American Act) and BABA(Build America Buy America) compliant</li> <li>TAA Trade Agreements Act compliant</li> </ul>







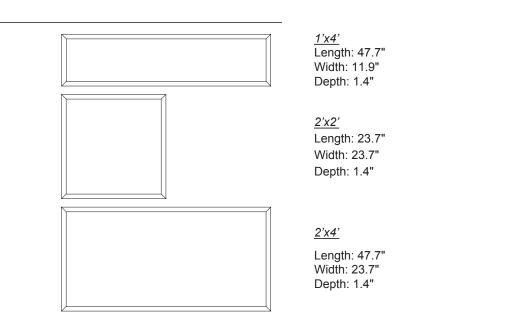


	Size	Wattage	Lumens	
	1′ x 4′	15/20/25/30/35/40/50W	1920/2560/3200/3840/ 4480/5120/6400 lms	
	2' x 2'	15/20/25/30/35/40/5000		
	2' x 4'	20/25/30/40/50/60/70W	2560/3200/3840/5120/ 6400/7680/8960 lms	

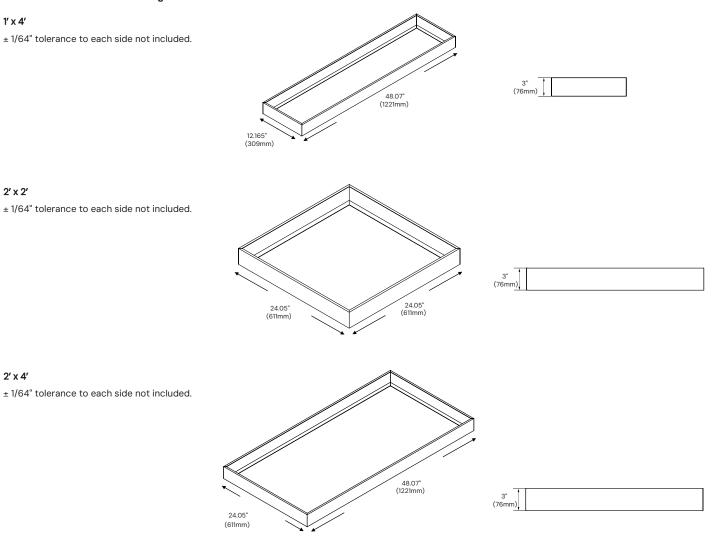


### DIMENSIONS

Flat Panel



#### Flat Panel with Surface Mounting Kit



Alcon 14052 Edge Lit Architectural LED Flat Panel Recessed-Surface -Pendant Light Fixture



# **COMPATIBLE DIMMERS**

		<b>◎LUTRON</b>	
	<u>2100</u>	Diva DVTV	IP-710-DL
0-10 V	<u>2101</u>		
	2102		

# COLOR TEMPERATURE GUIDE

