

Project Name:

Quantity:

**Shop Now** 

#### FIXTURE SPECIFICATIONS

Alcon Lighting's Outdoor Linear Wall Wash LED Light is expertly designed for illuminating building facades, signage, and other wall-washing applications. Available in four sizes and five color temperatures (2700K, 3000K, 3500K, 4000K, 5000K), this fixture offers versatile lighting solutions for a wide range of projects. With a variety of optical lens options-including narrow, medium, wide, and elliptical beams—this light can be tailored to meet specific needs. Choose from three premium finishes: white, black, or titanium grey, to seamlessly integrate with any architectural style.

#### **FEATURES**

Construction: Extruded Aluminum Color Temperature: 27/30/35/40/50K

CRI: 90+

Voltage: 120-277V Driver: 0-10V

Operating frecuency: 50/60 Hz Power Consumption: 9 watt per ft.

Lumen Output: 100 lumens per watt (35K) Max run:

Linkable up to 60 ft.

Operating Temperature: -40°F to 122°F

Life: 50,000 Hours

Listing: ETL Listed, IP66 Outdoor/ Wet Location Warranty: 5 years carefree for parts & components

(Labor not included).



Size	Wattage	Lumens
1′	9W	900lms
2′	18W	1800lms
3′	27W	2700lms
4'	36W	3600lms















#### ORDERING INFORMATION Example:

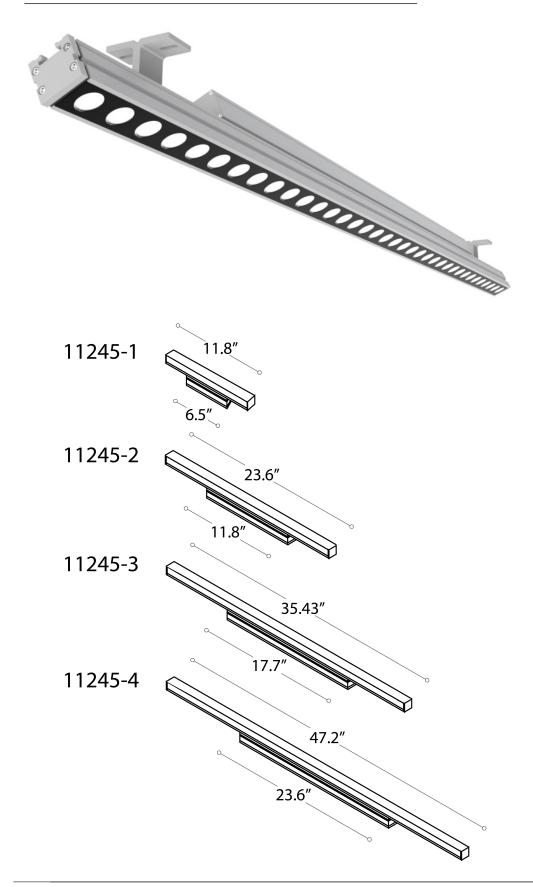
												l .
Model	Le	ngth	C	ptics	Colo	or Temp		Finish	1	Mounting		Accessories
11245	1 2 3 4	1 ft. 2 ft. 3 ft. 4 ft.		15° 20° 35° 50° 10° x 40°	27K 30K 35K 40K 50K	2700K 3000K 3500K 4000K 5000K	BK WH TG	Black White Titanium Grey	ST <sup>2</sup> ET	Standard Tilting Extended Tilting Fixed	LC1 LC3 LC6 HC6 HC10	1 ft. Link Cable 3 ft. Link Cable 6 ft. Link Cable 6 ft. Hardwire Cable 10 ft. Hardwire Cable
											LV	Symmetric Anti-Glare Louver

1 For wall wash applications

2 Two Standard Tilting brackets are included. Further information in Pg. 3



## LINE DRAWINGS



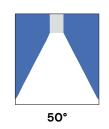


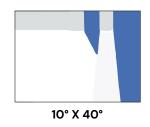
## **OPTICS**









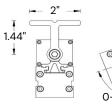


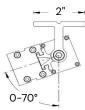
## MOUNTING BRACKETS

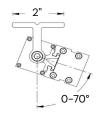
### **Standard Tilting**

Included with every Fixture









## **Fixed Mounting**

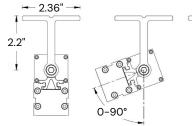
Sold separately

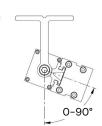


# **Extended Tilting**

Sold separately









## **ACCESSORIES**

#### **Link Cable**

Link extension cable is available in 1 ft., 3 ft., and 6 ft.

LC1 LC3

LC6



#### **Hardwire Cable**

Hardwire cable is available in 6 ft. and 10 ft.

HC6

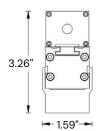
HC10



## Symmetric Anti-Glare Louver

LV







#### **COMPATIBLE DIMMERS**

	LIGHTING	<b>%LUTRON</b>	<b>LEVITON</b> <sub>®</sub>
	2100	Diva DVTV	IP-710-DL
0-10 V	<u>2101</u>		
	<u>2102</u>		

