

Project Name:

Type:

Quantity:

**Shop Now** 

#### FIXTURE SPECIFICATIONS

The drive over driveway in-ground RGB LED well light seamlessly blends durability, energy efficiency, and contemporary design. Featuring a heat-resistant tempered glass lens, this fixture optimizes light output while ensuring robust protection against environmental elements. Its remote-controlled RGB color-changing capability offers versatile lighting options, making it perfect for enhancing the ambiance of steps, walkways, gardens, parks, or any outdoor space where both functionality and style are key priorities.



#### **FEATURES**

Construction: 201 stainless steel housing with a polycarbonate body, reinforced by a 201 stainless

Lens: Clear, heat-resistant, tempered glass with 98%

transmittance Voltage: 100-240V Color temperature: RGB

Remote Control: IR remote control with on and off switch. Set 16 colors and choose 16 brightness levels for each. One remote control can control several luminaires.

Memory Function: A memory feature lis available upon request to preserve the user's selected color setting, even after the fixture is powered off.

Operating Temperature: ~49°F - 131°F

Life: 30,000 Hrs

Listing: Wet-location rated, IP65

Warranty: 1 year carefree for parts & components

(Labor not included)













# ORDERING INFORMATION Example:

1	ı	I	I
Model	Wattage	Size	Beam Angle
9034	91 9 Watts 122 12 Watts 183 18 Watts	SM 5.9 Inches MD 7 Inches LG 7.9 Inches XL 8.7 Inches	<ul> <li>10 10° Narrow Spot</li> <li>15 15° Spot</li> <li>30 30° Narrow Flood</li> <li>45 45° Flood</li> <li>60 60° Wide Flood</li> </ul>

5.9"	9W
7"	9/12W
7.9"	12W
8.7"	18W

Wattage

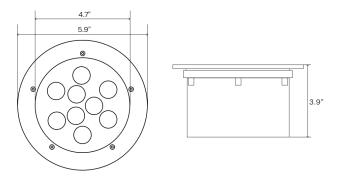
Size

<sup>1</sup> Available in sizes SM and MD.

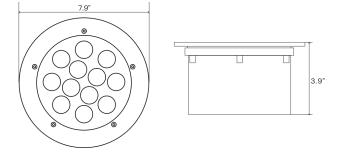


### **DIMENSIONS**

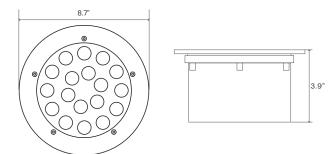
# SM 9 LED Dials



MD 12 LED Dials



LG 18 LED Dials



# **CONTROL**

